

# **Institutional Report**

Total Response Count

	Survey	Responses	by Campus
--	--------	-----------	-----------

Campus	Count	Perc ent
Kamloops	1,839	97%
Williams Lake	65	3%

## Survey Responses by Division

Division	Count	Percent
Faculty of Adventure, Culinary Arts and Tourism	14	1%
Faculty of Arts	306	16%
Faculty of Education and Social Work	465	24%
Faculty of Science	231	12%
Faculty of Student Development	19	1%
School of Business and Economics	755	40%
School of Nursing	114	6%

# Survey Responses by Department

Department	Count	Perce nt
Accounting & Finance	275	14%
Agricultural Related	30	2%
Career & Experiential Learning	19	1%
Computing Science	98	5%
EC, Elementary & Physical Ed	304	16%
Economics	177	9%
English & Modern Languages	73	4%
English as Second or Add Lang	110	6%
Geography & Environmental Studies	42	2%
Health Care Assistant	80	4%
Human Enterprise & Innovation	113	6%
Journalism, Comm & New Media	63	3%
Management, International Business, Information and Supply Chain	121	6%
Marketing	69	4%
Mathematics and Statistics	90	5%
Natural Resource Sciences	9	0%
Nursing	34	2%
Philosophy, History & Politics	25	1%
Physical Sciences	4	0%
Psychology	21	1%
Social Work and Human Service	28	1%
Sociology and Anthropology	38	2%
Tourism Management	14	1%
University & Employment Prep	23	1%
Visual and Performing Arts	44	2%

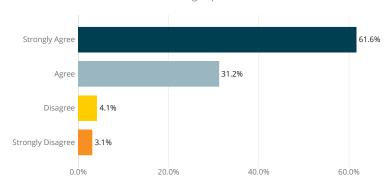
# Survey Responses by Course Level

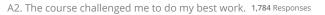
Course Level	Count	Percent
1000	477	25%
2000	490	26%
3000	305	16%
4000	164	9%
5000	273	14%
6000	132	7%
Preparatory	63	3%

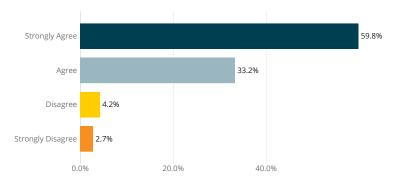
#### Part A. Senate Questions

Administered to all courses. 0 = Strongly Disagree, 1 = Disagree, 2 = Agree, 3 = Strongly Agree

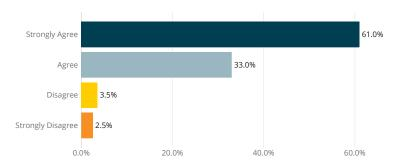
A1. The course was a valuable learning experience for me. 1,787 Responses



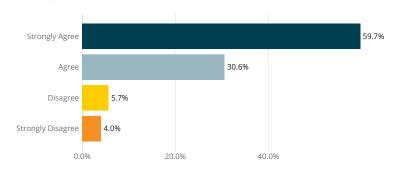




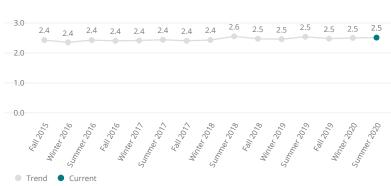
A3. I think the course content reflected the learning outcomes, as stated in the course outline. 1,786 Responses



A4. The course experience increased my appreciation for the subject matter. 1,785 Responses



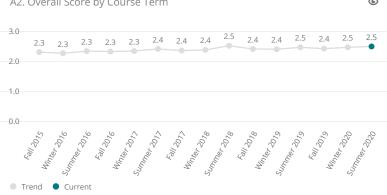




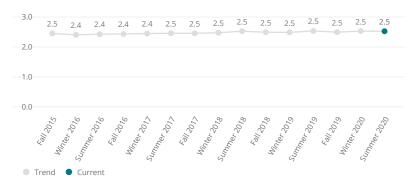
**©** 

**©** 

## A2. Overall Score by Course Term



## A3. Overall Score by Course Term



## A4. Overall Score by Course Term

